Table of Contents

Introduction/Purpose	2
Examples	3
Case Study	9
Glossary	14
References	16
Study Questions	17

Module Description

This course (TCIP 1) is the first of a two-module set on TCIP. This course will provide an introduction and overview of TCIP, concentrating on the contents of Volume 1 of the standard. The module describes the components of the standard, including the development of a transit agency architecture as a framework for procuring and implementing ITS systems, introduces the concepts of operations that illustrate how various business systems can be configured to exchange information, and describes the structural building blocks, data elements, data frames, messages and dialogs, that are used to standardize the exchange of information.

1. Introduction/Purpose

Transit Communications Interface Profiles (TCIP) was developed to be the ITS standard for transit management communications. This module is important because it introduces TCIP as a standard framework for exchanging data among various modules and systems used by transit agencies, which may be supplied by different vendors. TCIP capabilities include providing a library of data elements, data frames, messages, and dialogs that can be implemented using Extensible Markup Language (XML).

TCIP is published in four volumes. The standard is accessed by users through a suite of tools available as free downloads from the American Public Transportation Association (APTA). TCIP Volume I contains an introduction and overview of the standard. It includes concepts of operations for ten business process areas common to many transit agencies:

- 1. Security and Incident Management
- 2. Public Transportation Vehicle (PTV) Operations
- 3. Revenue and Fare Collection
- 4. Scheduling
- 5. Personnel and Work Assignment Management
- 6. Asset Management
- 7. Customer Information
- 8. Data Repository Operations
- 9. Spatial Data Management
- 10. Transit Signal Priority

Volume I also provides guidance on conformance and procurement. Volume II contains four separate annexes containing: data element definitions, data frame definitions, message definitions, and dialogs. Volume III contains extensible markup language (XML) schema for encoding data elements and messages in a well-understood format. Volume IV contains annexes addressing several topics including mapping TCIP to the National Architecture, ASN.1 data types used in TCIP, narrow band encoding, polling protocol, and procurement compliance documents.

This module will provide the basic knowledge allowing transit agency staff and vendors to begin the process of applying a standards-based framework for procurement and deployment of ITS systems to better manage transit agency operations and assets, and to better serve customers.

The second of the two TCIP course modules (TCIP 2) describes the suite of tools provided to make the standard accessible to users. It focuses on how to access TCIP using the TCIP Implementation Requirements and Capabilities Editor (TIRCE), and shows case studies that illustrate how TCIP and the suite of tools can be used in procuring ITS systems for a transit agency.

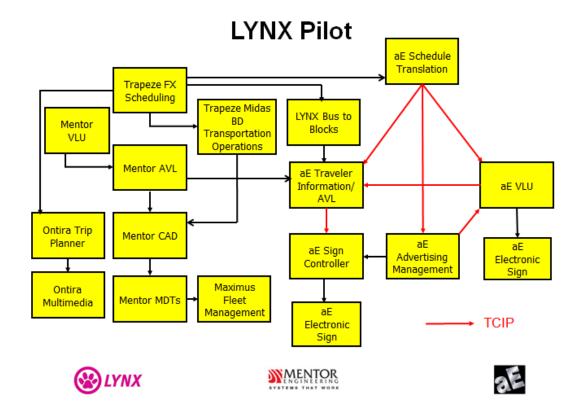
2. Examples

Examples and Real World Applications

Current TCIP Projects

- LYNX (Orlando)
- King County Metro (Seattle)
- New York MTA (NYC)
- AMT (Montreal)
- WMATA (Washington DC)
- DART (Dallas)

Concept of Operations – Distributing Scheduling Products

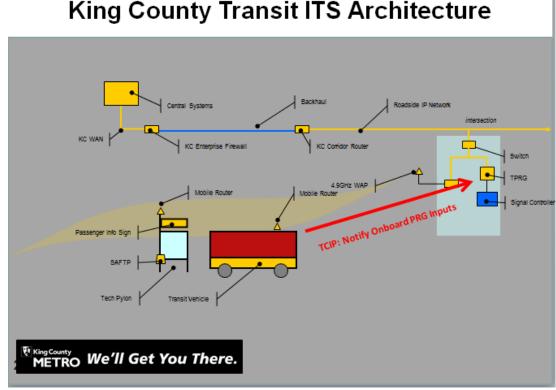


This slide shows a snapshot of the **<u>FUTURE</u>** LYNX (Orlando) Agency ITS Architecture. TCIP interfaces are shown by red lines.

Descriptions for non-generic boxes in the LYNX Architecture

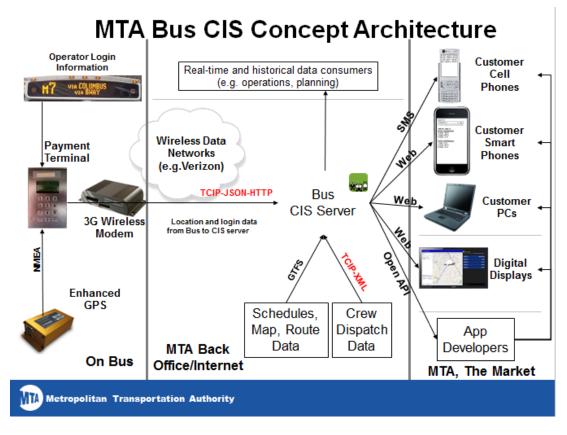
- Trapeze Scheduling is a Transit Schedule Development Platform
- Trapeze BD provides bid processing, dispatch control, and timekeeping
- LYNX Bus to Blocks is a LYNX IT Application that manages the daily assignment of buses to blocks (work assignments)
- Ontira Trip Planner provides customers with address-to-address trip planning by combining a routing algorithm with dynamic mapping
- Ontira Multimedia provides customers with service information via a variety of communications media (phones, internet, kiosks, etc.)
- Maximus Fleet Management manages and schedules fleet maintenance, parts inventory, etc.
- Mentor AVL provides near-real time bus tracking
- Mentor CADD provides computer assisted management of buses while they are en route as well as for initial dispatch



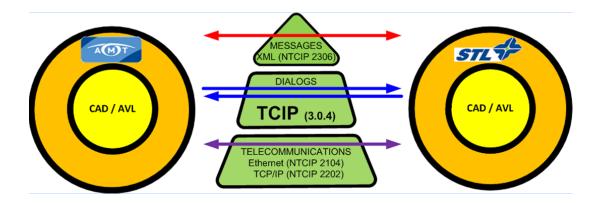


King County Transit ITS Architecture

This graphic shows the King County Metro architecture for Transit Signal Priority. TCIP will be used to communicate information that supports signal priority requests from buses to the traffic signal control system. The TCIP compliant interface is shown as a red line. The conversation between the Priority Request Generator (PRG) and the Priority Request Server (PRS) uses a different standard.



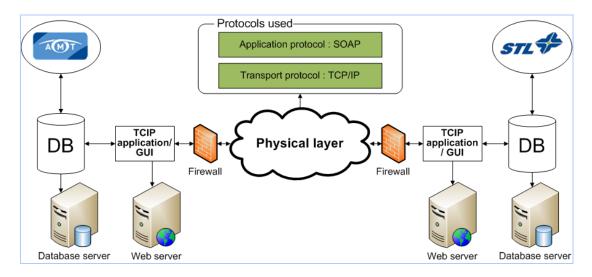
This graphic illustrates the New York MTA' s bus customer information system architecture. TCIP is used in conjunction with other standards to communicate real time bus arrival data every 30 seconds from 5,500 buses to the central server.



Center to center data exchange

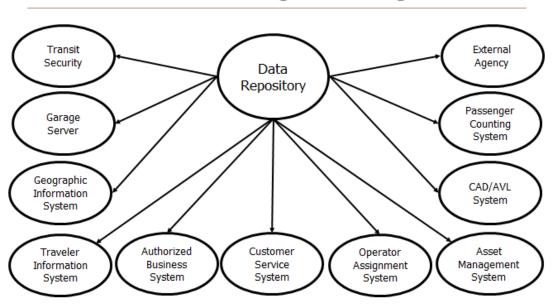
This graphic illustrates how Montreal's Agence Métropolitaine de Transport (AMT) uses TCIP dialogs to exchange data between two different CAD/AVL servers.

The green triangle segments in the middle illustrate the communication layers involved the exchange. Ethernet protocols are the bottom layer. TCIP is the next layer which is used to specify the dialogs. The messages in the dialogs are encoded in XML using the TCIP schema.



This graphic illustrates the architecture used by AMT, showing where the TCIP dialogs fit in the communications layers, and other supporting layers and standards.

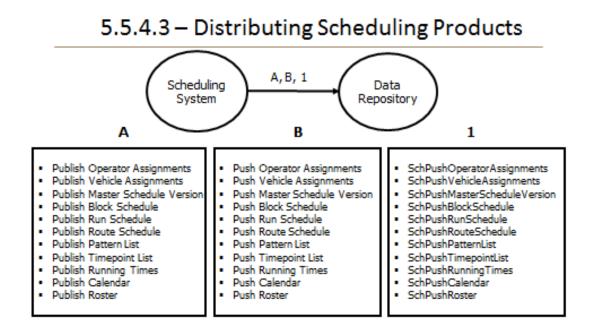
Example - Concept of Operations



5.5.4.3 – Distributing Scheduling Products

The graphic shows the concept of operations diagram for how scheduling products would be distributed to other business systems in the transit agency from a data repository

The graphic on this slide illustrates the Data Repository sending schedule information (that it received from the Scheduling System) to other associated units. If an agency does not have a Data Repository, the Scheduling System can directly send the schedule information to the associated units.



The graphic replicates a portion of the concept of operations diagram showing how scheduling system products are distributed to a data repository. New schedules are generated by scheduling system software. They are then distributed to a data repository where they can be stored and distributed to other business systems.

For this example, we will focus on the sub-process of "Distributing scheduling products" (i.e., 5.5.4.3 in the TCIP Standard Volume 1). In this case, the Scheduling System is sending the schedule data to the Data Repository.

"A" = Schedule product distributed via a "publish-subscribe" dialog

"B" = Schedule product distributed via a "push" to all receivers dialog

"1" = Schedule product distributed via a file transfer

3. Case Study

The following case study illustrates the development of an agency architecture as new ITS systems are added over a five year period.

Current Agency ITS Architecture and Operations shown in Figure 1

- 1. The legacy agency architecture includes:
- 2. A commercial scheduling application that is used to develop a new schedule on a quarterly basis.
- 3. A commercial pick system, which has been customized for the agency to account for business rules related to the agency's labor agreements.
- 4. An agency-developed database that stores the schedules and pick results.

- 5. An agency developed Bus Manager application. This application is the key to day-to-day operations. It maintains the readiness status and maintenance schedules for all buses, and is used by supervisors to make operator assignment changes based on daily occurrences such as sick time, vacation time, training, etc.
- 6. A Fare System consisting of a Farebox/MDT onboard the buses and a Fare Central Server that keeps track of the revenues received. The onboard fare computers communicate with the Fare Central Server via a proprietary, secure short range infrared communications link in the area where the fare boxes are unloaded.

Recent Developments

A public referendum was voted on, that resulted in 0.5% of the local sales tax being dedicated to use for transit improvements. The agency was tasked by the Metropolitan Planning Organization (MPO) to develop a plan to upgrade the Agency's Systems to improve the quantity and quality of information provided to the public, and to improve operational efficiency. After some internal planning and debate, the agency developed a set of 3 and 5 year goals for upgrades to its business systems and these were approved by the MPO.

The agency's goals for the first 3 years are to implement:

- 1. A Web-based Itinerary Planner that allows the public to obtain a trip based on the transit schedule that will be in effect at the time of the desired trip.
- 2. Automatic Vehicle Annunciation (AVA) that provides automated stop announcements on all buses, as well as automatic updates to the bus headsigns.
- 3. Automatic Vehicle Monitoring (AVM) that monitors the health status of each bus and provides this information to the Bus Manager application when in the garage area.

Within 5 years, the agency's goals are to implement:

- 1. A Computer Aided Dispatch/Automatic Vehicle Location System (CAD/AVL) that will improve the ability of managers and supervisors at the garages and the agency headquarters to visualize the service being provided in near-real-time, and to allow a reduction in the number of roving street supervisors.
- 2. A real-time bus arrival traveler information system to notify the public where the next bus is for a given route, and to provide notifications of ongoing and planned service disruptions and changes.
- 3. Service status signs at high volume bus stops and transfer locations displaying real time bus arrival and service disruption information
- 4. A new vehicle logic unit with Single Sign-On (SSO) so that the drivers are not required to separately sign on to AVA, AVM, and the fare system

The three following figures show: 1) the baseline architecture, 2) the year three architecture, and 3) year five architecture.

Scheduling System Α Pick System Bus Manad D в c 🖊 Agency Database Fare Central Server . ∎ F Fare Box Computer Drive Train Comput Head Sign Controll Unused Е Fare Mobile Data Terminal \bigcirc 11 Legend: EIA RS-232C Wired Connection -Wired TCP/IP Connection Fare Supplier Short-Range Infra-Red Connection (Available Only In Vaulting Area) ••••••

Figure 1 Current Agency Architecture and Legacy Systems

Agency Architecture Stage 0

Year Three (3) Architecture

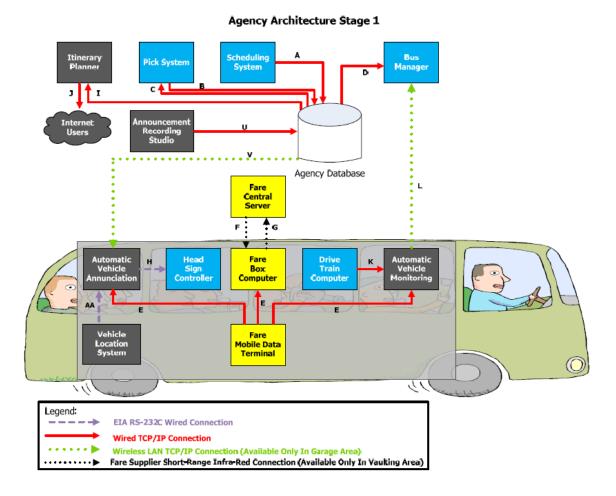
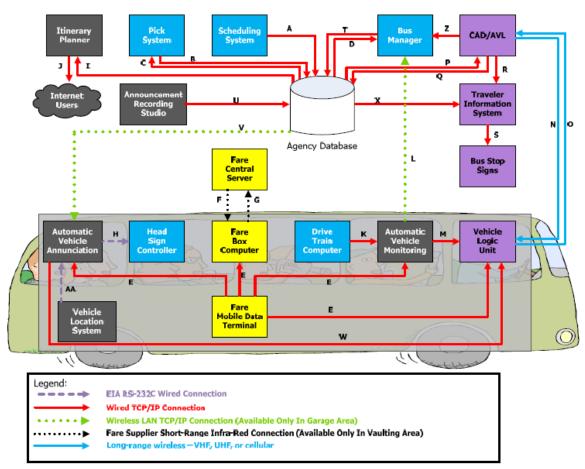


Figure 2 Year 3 Architecture showing:

- 1. A Web-based Itinerary Planner that allows the public to obtain a trip based on the transit schedule that will be in effect at the time of the desired trip.
- 2. Automatic Vehicle Annunciation (AVA) that provides automated stop announcements on all buses, as well as automatic updates to the bus headsigns.
- 3. Automatic Vehicle Monitoring (AVM) that monitors the health status of each bus and provides this information to the Bus Manager application when in the garage area.

13

Year Five (5) Architecture



Agency Architecture Stage 2

Figure 3 showing the year 5 architecture with the following new systems:

- 1. A Computer Aided Dispatch/Automatic Vehicle Location System (CAD/AVL) that will improve the ability of managers and supervisors at the garages and the agency headquarters to visualize the service being provided in near-real-time, and to allow a reduction in the number of roving street supervisors.
- 2. A real-time bus arrival traveler information system to notify the public where the next bus is for a given route, and to provide notifications of ongoing and planned service disruptions and changes.
- 3. Service status signs at high volume bus stops and transfer locations displaying real time bus arrival and service disruption information
- 4. A new vehicle logic unit with Single Sign-On (SSO) so that the drivers are not required to separately sign on to AVA, AVM, and the fare system

4. Glossary

Term	Definition
Agency ITS Architecture	The repository for capturing and documenting the
	agency's legacy and planned business systems, legacy
	interfaces, as well as the TCIP interfaces. The agency ITS
	architecture may specify a series of development phases
	for the agency's ITS systems
Agency Specification	A document that has been prepared by an agency to
	define requirements for a subject item or process when
	procured by the agency.
ΑΡΤΑ	American Public Transportation Association. Serves and
	leads its diverse membership through advocacy,
	innovation, and information sharing to strengthen and
	expand public transportation
Compliance	A condition that exists when an item meets all of the
	requirements of an agency specification.
Concept of Operations	A document that describes the purpose for a system
	project, including a description of the current and
	proposed system, as well as key user needs that the new
	system is required to address.
Conformance	A condition that exists when an item meets all of the
	mandatory requirements as defined by a standard. It can
	be measured on the standard as a whole, which means
	that it meets all mandatory (and applicable conditional)
	requirements of the standard or on a feature level (i.e.,
	it conforms to feature X as defined in section X.X.X),
	which means that it meets all mandatory (and applicable
	conditional) requirements of the feature.
Data element	An atomic piece of information related to a person,
	place, thing, or concept. For example, CPT-
	PersonFirstName and CPT-Footnote are data elements
Data frame	A grouping of data elements primarily for the purpose of
	referring to a group with a single name, and thereby
	efficiently reusing groups of data elements that
	commonly appear together (as an ASN.1 Sequence,
	Sequence Of , or Choice) in a TCIP message. This data
	concept type may also be used to specify groups of data
	elements for other purposes as well. A data frame may
	contain other data frames as well as data elements.
Data repository	A business system in a transportation organization,
	whose primary function is to accept and store agency
	data, which may include the output of other business
	systems, and to make the data available to authorized
	business systems on demand. Some repositories may
	combine data from different business systems and
	provide the results on request, or may process the data
	and provide the processed result to authorized business

Term	Definition
	systems.
Dialog	An ordered sequence of message exchanges between
	two or more entities. The rules of the exchange are
	defined by a dialog pattern. Messages specific to the
	type of exchange are specified by the dialog.
Dialog Pattern	A description of a message exchange between two or
	more entities, including the rules associated with the
	exchange. Generally, the same pattern can be used to
	convey more than one type of information. For example,
	a Publication could convey schedules or alarm information.
File Transfer	An information transfer effected between two
	computers by having one computer write information to
	a file, moving the file to the other computer and, having
	the second computer read the file. In the case of a TCIP
	file transfer, the file is an XML document consisting of a
	single TCIP message.
Interface	The point of interaction between a business system,
	subsystem, or component, and any other entity.
LRMS	Location Referencing Message Specification. SAE
	Standard J2266. Standardizes location referencing for ITS
	applications that require the communication of spatial
	data references between databases or computer
	applications.
Message	A grouping of data elements and/or data frames intended to
	be transmitted as a complete package of information in one direction.
Model architecture	
	A generic representation to illustrate the range of intelligent transportation systems and interfaces within
	a transit agency as well as the interfaces between the
	agency and other agencies and/or private entities
National ITS Architecture	Provides a common framework for planning, defining,
	and integrating intelligent transportation systems
Profile Implementation	A document used to specify the TCIP interface(s)
Conformance Statement (PICS)	associated with an implementation. The PICS lists the
	TCIP dialogs, TCIP message file transfers, and options
	supported by the implementation along with other
	detailed information about the interface.
Profile Requirements List (PRL)	A document used to specify an agency's requirements
	for the TCIP interface(s) associated with a new or
	upgraded system. The PRL lists the TCIP dialogs, TCIP
	message file transfers, and options required for the
	interface along with other detailed interface
Pagional ITS architecture	information.
Regional ITS architecture	A common framework for planning, defining, and integrating intelligent transportation systems within a
	metropolitan region
	menopolitan region

Term	Definition
Scheduling system	A business system that creates transit schedules and organizes planned trips within that schedule into operator and vehicle assignments.
Timepoint Transit business system	A point along a public transit vehicle's route where the vehicle's scheduled time to traverse that point is identified in the schedule. Timepoints may be defined and not used in the schedule, or may be used in more than one route. A fixed computer application within the Model Architecture that performs a particular business function or group of related functions.
TCIP Implementation & Requirements Capabilities Editor (TIRCE)	A software application to document agency requirements and specifications for TCIP interfaces, vendor product capabilities, and allow the capabilities to be compared with the requirements
Transit signal priority	A TCIP business area related to obtaining preferential treatment for public transit vehicles at signalized intersections.

5. References

"NTI Instructor Materials: Integrating Transit Applications: Defining Data Interfaces Using TCIP," Power Point Presentation, NTI, February, 2012

J. Fayos, draft "NTI Instructor Materials: Integrating Transit Applications: Defining Data Interfaces Using TCIP," NTI, August, 2013

Figure 9.2 "TCIP Provides the Building Blocks for Agency ITS architectures and RFPs," APTA TCIP-S-001 4.0.0 Volume I, p 328,

Concept of operations - Wikipedia, the free

encyclopediaen.wikipedia.org/wiki/Concept_of_operations Wikipedia, accessed July 12, 2014 https://www.google.com/search?q=definition+concept+of+operations&rlz=1C1LDJZ_enUS499US518 &oq=definition+concept+of+&aqs=chrome.1.69i57j0l5.7685j0j8&sourceid=chrome&es_sm=122&ie= UTF-8

ITS PCB T3 Webinars on ITS Transit Standards http://www.pcb.its.dot.gov/t3_archives.asp

"Integrating Transit Applications: Defining Data Interface Requirements Using TCIP – Participant Workbook" Accessed September 23, 2014

6. Study Questions

- 1. What is the purpose of the TCIP standard?
 - a) Ensure all transit agencies conform to same requirements
 - b) Federal requirement on uniformity for all procurements
 - c) Exchange information for transit ITS systems & components
 - d) TCIP is the only standard allowed for transit ITS systems
- 2. What is the role of balloting in developing a standard?
 - a) To elect members to standards bodies
 - b) Ensure that a consensus has been achieved on the standard
 - c) Transit agencies' majority vote is needed to create a standard
 - d) Ensures that Federal reps agree to require the standard
- 3. Which factor is most likely to lead to changes in communication systems?
 - a) New technology becomes available
 - b) Transit systems expand into new modes
 - c) New management requirements increase information demand
 - d) New transit vehicles require new radios
- 4. Which is a key risk in transit ITS procurements?
 - a) Separately procured systems won't communicate
 - b) Transit agencies may be overcharged for ITS systems
 - c) Legacy systems do not have backups
 - d) Standards are not available to integrate systems
- 5. Which is a benefit of using TCIP in transit ITS procurements?
 - a) Standardize internal components of a vendor's ITS system
 - b) Lower initial procurement costs
 - c) Allow multiple vendors to compete
 - d) Expand the bandwidth for communications between systems

- 6. Which answer best describes the use of an agency architecture to aid on capital and project planning?
 - a) Shows the building needed to house new systems
 - b) Specifies the costs of systems for budgeting
 - c) Must specify how vehicles communicate with control center
 - d) Shows which systems need to interface with other systems
- 7. What are the key elements displayed in an architecture diagram?
 - a) All transit vehicles and fixed facilities in a system
 - b) All business processes in agency concept of operations
 - c) Only those components that are TCIP compliant
 - d) Selected business systems and data flows
- 8. How can TCIP be used to transfer data?
 - a) Transfer data in files and real-time dialogs
 - b) Only transfer data in real-time dialogs
 - c) Transfer data in publish-subscribe mode
 - d) Transfer data only over the internet
- 9. Which statement most accurately characterizes a TCIP dialog?
 - a) A TCIP dialog is a sequence of data elements
 - b) A TCIP dialog is a digital voice communication pattern
 - c) A TCIP dialog is a structured exchange of messages
 - d) A TCIP dialog is a message with two parts
- 10. Why does TCIP include a suite of tools?
 - a) To fix bugs in the standard
 - b) To develop an agency architecture
 - c) To allow developers to revise and re-ballot the standard
 - d) To develop procurement documents and test compliance
- 11. In what types of applications could my agency use TCIP?
 - a) Control center to control center
 - b) Database to web servers



- c) Communicate real time bus arrival information
- d) Communicate between vehicles and base
- e) All of the above